

date 12/08/2016

page 1 of 4

SERIES: SJ2-2551X-SMT | DESCRIPTION: AUDIO JACK

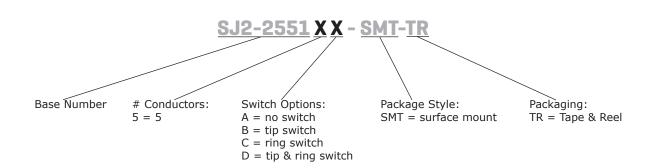
FEATURES

- multiple switch configurations
- low profile design
- reflow solder compatible
- surface mount





PART NUMBER KEY



SPECIFICATIONS

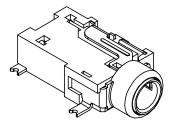
parameter	conditions/description	min	typ	max	units
rated input voltage			12		Vdc
rated input current				1	Α
contact resistance ¹	between terminal and mating plug between terminal in a closed circuit			50 30	$m\Omega$
insulation resistance	at 500 Vdc	100			MΩ
voltage withstand	for 1 minute			500	Vac
insertion/withdrawal force		0.3		3	kg
operating temperature		-25		85	°C
life	at a rate of 24 cycles/minute	5,000		cycles	
flammability rating	UL94V-0				
RoHS	2011/65/EU				

Note:

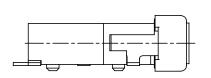
- 1. When measured at a current of less than 100 mA/1 kHz
- $2. \ \, \text{All specifications measured at } 10 \sim 35 ^{\circ}\text{C}, \text{ humidity at } 45 \sim 85\%, \text{ under standard atmospheric pressure, unless otherwise noted.}$

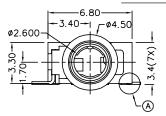
MECHANICAL DRAWING

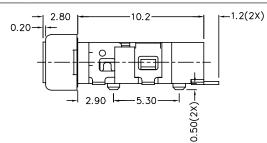
units: mm tolerance: $X.X \pm 0.2 mm$ $X.XX \pm 0.10 mm$ X.XXX ±0.050 mm PCB: ±0.05 mm

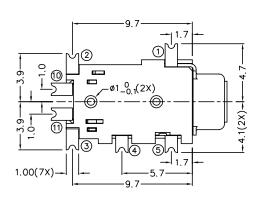


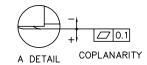
	MATERIAL	PLATING
terminal 1	brass	gold flash
terminal 2	copper alloy	silver
terminal 3	copper alloy	silver
terminal 4	copper alloy	silver
terminal 5	copper alloy	silver
terminal 10	brass	silver
terminal 11	brass	silver
plastic	PA10T	

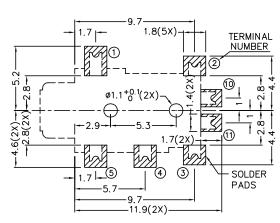




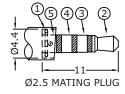








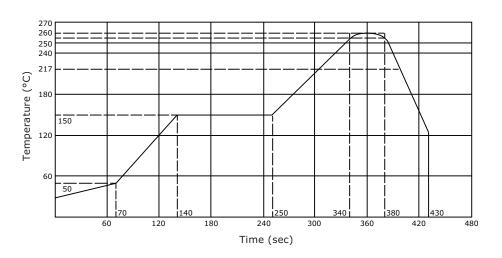
Recommended PCB Layout Top View



Model No.	SJ2-25515A-SMT	SJ2-25515B-SMT	SJ2-25515C-SMT	SJ2-25515D-SMT
Schematic	0 1 0 5 0 4 0 3	0 1 0 5 0 4 0 3 0 10 0 2	0 1 0 5 0 4 0 3 0 11 0 2	01 05 04 011 010 02
PIN				
1	outer ring	outer ring	outer ring	outer ring
2	tip	tip	tip	tip
3	ring 1	ring 1	ring 1	ring 1
4	ring 2	ring 2	ring 2	ring 2
5	sleeve	sleeve	sleeve	sleeve
10	NP	tip switch	NP	tip switch
11	NP	NP	ring 1 switch	ring 1 switch

SOLDERABILITY

parameter	conditions/description	min	typ	max	units
reflow soldering	see reflow profile	255	260	265	°C

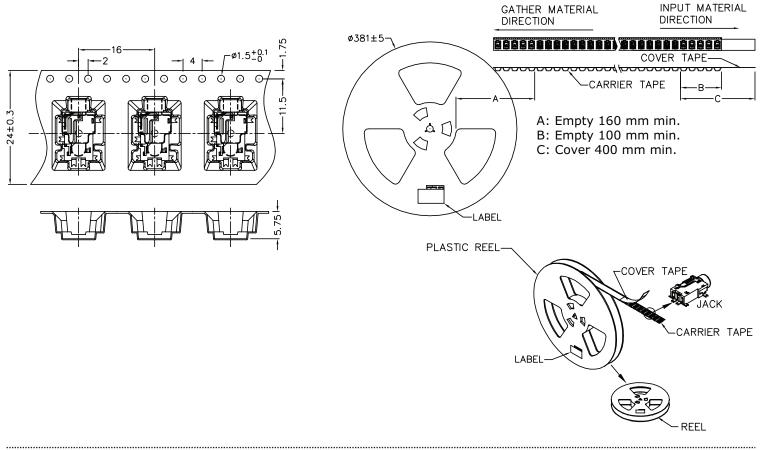


PACKAGING

units: mm

Reel Size: Ø381 mm

Reel QTY: 1,000 pcs per reel



REVISION HISTORY

rev.	description	date
1.0	initial release	12/08/2016

The revision history provided is for informational purposes only and is believed to be accurate.



Headquarters 20050 SW 112th Ave. Tualatin, OR 97062 800.275.4899

Fax 503.612.2383 cui.com techsupport@cui.com

CUI offers a one (1) year limited warranty. Complete warranty information is listed on our website.

CUI reserves the right to make changes to the product at any time without notice. Information provided by CUI is believed to be accurate and reliable. However, no responsibility is assumed by CUI for its use, nor for any infringements of patents or other rights of third parties which may result from its use.